An Analysis of a Circadian Model Using The Small-Gain Approach to Monotone Systems

David Angeli Dip. Sistemi e Informatica University of Florence, 50139 Firenze, Italy angeli@dsi.unifi.it

Abstract—In this note, we show how certain properties of Goldbeter's 1995 model for circadian oscillations can be proved mathematically, using techniques from the recently developed theory of monotone systems with inputs and outputs. The theory establishes global asymptotic stability, and in particular no oscillations, if the rate of transcription is somewhat smaller than that assumed by Goldbeter. This stability persists even under arbitrary delays in the feedback loop.

I. INTRODUCTION

The molecular biology underlying the circadian rhythm in *Drosophila* is the focus of a large amount of both experimental and theoretical work. Goldbeter proposed a simple model for circadian oscillations in [4] (see also his book [5]). Although by now several more realistic models are available, in particular incorporating other genes, this simpler model exhibts many realistic features, such as a 24-hour period. The key to the model is the inhibition of *per* gene transcription by its protein product PER, forming an autoregulatory negative feedback loop.

In this note, we show how certain properties of the model can be proved mathematically, using techniques from the recently developed theory of monotone systems with inputs and outputs. The theory establishes global asymptotic stability, and in particular no oscillations, if the rate of transcription is somewhat smaller than that assumed by Goldbeter. This stability persists even under arbitrary delays in the negative feedback loop. On the other hand, a larger –but still smaller than Goldbeter's– strength, in the presence of delays, results in oscillations.

The terminology and notations are as given in [2], [3], and are not repeated here.

II. THE MODEL

The model is as shown in Figure 1. PER protein is synthesized at a rate proportional to its mRNA concentration. Two phosphorylation sites are available, and constitutive phosphorylation and dephosphorylation occur with saturation dynamics, at maximum rate v_i 's and with Michaelis constants K_i . Doubly phosphorylated PER is degraded,

Supported in part by AFOSR Grant F49620-01-1-0063, NIH Grants R01 GM46383 and P20 GM64375, and Aventis

Eduardo D. Sontag Dept. of Mathematics Rutgers University, NJ, USA sontag@hilbert.rutgers.edu

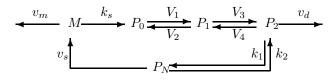


Fig. 1. Goldbeter's Model

also satisfying saturation dynamics (with parameters v_d, k_d), and it is translocated to the nucleus with rate constant k_1 . Nuclear PER inhibits transcription of the *per* gene, with a Hill-type reaction of cooperativity degree n and threshold constant K_I , and mRNA is produced. and translocated to the cytoplasm, at a rate determined by a constant v_s . Additionally, there is saturated degradation of mRNA (constants v_m and k_m).

The equations for concentrations are as follows:

$$\begin{split} \dot{M} &= v_s K_I^n / (K_I^n + P_N^n) - v_m M / (k_m + M) \\ \dot{P}_0 &= k_s M - V_1 P_0 / (K_1 + P_0) + V_2 P_1 / (K_2 + P_1) \\ \dot{P}_1 &= V_1 P_0 / (K_1 + P_0) - V_2 P_1 / (K_2 + P_1) \\ &- V_3 P_1 / (K_3 + P_1) + V_4 P_2 / (K_4 + P_2) \\ \dot{P}_2 &= V_3 P_1 / (K_3 + P_1) - V_4 P_2 / (K_4 + P_2) \\ \dot{P}_2 &= k_1 P_2 + k_2 P_N - v_d P_2 / (k_d + P_2) \\ \dot{P}_N &= k_1 P_2 - k_2 P_N \end{split}$$

where the subscript i = 0, 1, 2 in the concentration P_i indicates the degree of phosphorylation of PER protein, P_N is used to indicate the concentration of PER in the nucleus, and M indicates the concentration of per mRNA. The parameters (in suitable units μM or h^{-1}) are as in Table I. With these parameters, there are limit cycle oscillations. We leave all fixed except v_s , and show that there are no oscillations if $v_s = 0.4$, but oscillations exist if $v_s = 0.5$ and there are delays in the negative regulatory loop, either in transcription or in translation (or in both).

We choose to view the system as the feedback interconnection of two subsystems, see Figure 2.

mRNA System: The first (M) subsystem is described by the scalar differential equation

$$\dot{M} = v_s K_I^n / (K_I^n + u_1^n) - v_m M / (k_m + M)$$

Parameter	Value	Parameter	Value
k_2	1.3	k_1	1.9
V_1	3.2	V_2	1.58
V_3	5	V_4	2.5
v_s	0.76	k_m	0.5
k_s	0.38	v_d	0.95
k_d	0.2	n	4
$\tilde{K_1}$	2	K_2	2
K_3	2	K_4	2
K_{I}	1	v_m	0.65

TABLE I PARAMETER VALUES

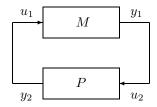


Fig. 2. Systems in feedback

with input u_1 and output $y_1 = k_s M$.

PER System: The second (P) subsystem is fourdimensional:

$$\begin{split} P_0 &= u_2 - V_1 P_0 / (K_1 + P_0) + V_2 P_1 / (K_2 + P_1) \\ \dot{P}_1 &= V_1 P_0 / (K_1 + P_0) - V_2 P_1 / (K_2 + P_1) \\ &- V_3 P_1 / (K_3 + P_1) + V_4 P_2 / (K_4 + P_2) \\ \dot{P}_2 &= V_3 P_1 / (K_3 + P_1) - V_4 P_2 / (K_4 + P_2) \\ &- k_1 P_2 + k_2 P_N - v_d P_2 / (k_d + P_2) \\ \dot{P}_N &= k_1 P_2 - k_2 P_N \end{split}$$

with input u_2 and output $y_2 = P_N$.

Assume from now on that:

$$v_s \le 0.54 \tag{1}$$

(the remaining parameters will be constrained below, in such a manner that those in the previously given table will satisfy all the constraints).

As state-space for the first system, we will pick a compact interval $X_1 = [0, \overline{M}]$, where

$$\frac{v_s k_m}{v_m - v_s} \le \bar{M} < \frac{v_d}{k_s} \tag{2}$$

and we assume that $v_s < v_m$. Note that the first inequality implies that

$$v_s < \frac{v_m M}{k_m + \bar{M}} \tag{3}$$

and therefore

$$v_s K_I^n / (K_I^n + u_1^n) - v_m M / (k_m + M) < 0$$

for all $u_1 \ge 0$, so that indeed X_1 is forward-invariant for the dynamics. With the parameters shown in the table given earlier (except for v_s , which is picked as in (1)),

$$M = 2.45$$

satisfies all the constraints. As input space for the mRNA system, we pick $U_1 = \mathbb{R}_{>0}$, and as output space $Y_1 =$ $[0, v_d)$. Note that $y_1 = k_s M \leq k_s \overline{M} < v_d$, by (2), so the output belongs to Y_1 .

For the second system, the state space is $\mathbb{R}^4_{>0}$, the input space is $U_2 = Y_1$, and the output space is $Y_2 = U_1$.

When looking at the first system, we view U_1 as ordered by the cone $\mathbb{R}_{\leq 0}$, but U_2, Y_1, Y_2 are all ordered in the usual manner (cone $\mathbb{R}_{>0}$).

III. MONOTONICITY AND CHARACTERISTICS

The first system is monotone, and has a well-defined characteristic, in the sense of [2]. Monotonicity is clear (onedimensional system), and the existence of characteristics is immediate from the fact that M > 0 for $M < k_1(u_1)$ and M < 0 for $M > k_1(u_1)$, where, for each constant input u_1 ,

$$k_1(u_1) = \frac{v_s K_I^n k_m}{v_m K_I^n + v_m u_1^n - v_s K_I^n}$$

(which is an element of X_1).

Note that all solutions of the differential equations which describe the M-system, even those that do not start in X_1 , enter X_1 in finite time (because M(t) < 0 whenever $M(t) \geq \overline{M}$, for any input $u_1(\cdot)$). The restriction to the state space X_1 (instead of using all of $\mathbb{R}_{\geq 0}$) is done for convenience, so that one can view the output of the Msystem as in input to the P-subsystem. (Desirable properties of the P-subsystem depend on the restriction imposed on U_2 .) Given any trajectory, its asymptotic behavior is independent of the behavior in an initial finite time interval, so this does not change the conclusions to be drawn. (Note that solutions are defined for all times -no finite explosion times- because the right-hand sides of the equations have linear growth.)

Monotonicity of the second system is also clear, from the fact that $\frac{\partial \dot{P}_i}{\partial P_i} > 0$ for all $i \neq j$; in fact, this is a strongly monotone tridiagonal system ([6], [7]). We show that (for the parameters in the table, as well as for a larger set of parameters) the system has, for each constant input u, a unique equilibrium, and trajectories are all bounded; it follows then from [6], [7] that the unique equilibrium is globally asymptotically stable, which means that characteristics are well-defined.

Proposition 3.1: Suppose that the following conditions hold:

•
$$v_d + V_2 < V_1$$

• $V_1 + V_4 < V_2 + V_3$

- $0 \le c < v_d$ $V_4 + v_d < V3$

and that all constants are positive and the input $u_2(t) \equiv c$. Then the *P*-system has a unique globally asymptotically stable equilibrium.

This will be a corollary of the following more general result.

Theorem 1: Consider a system of the following form:

$$\begin{aligned} \dot{x}_0 &= c - \alpha_0(x_0) + \beta_0(x_1) \\ \dot{x}_1 &= \alpha_0(x_0) - \beta_0(x_1) - \alpha_1(x_1) + \beta_1(x_2) \\ \dot{x}_2 &= \alpha_1(x_1) - \beta_1(x_2) - \alpha_2(x_2) - \gamma_2(x_2) + \gamma_3(x_3) \\ \dot{x}_3 &= \gamma_2(x_2) - \gamma_3(x_3) \end{aligned}$$

evolving on $\mathbb{R}^4_{\geq 0},$ where $c\geq 0$ is a constant, and the functions

$$\alpha_i, \beta_i, \gamma_i : [0, \infty) \to [0, \infty)$$

are all differentiable, with derivatives everywhere positive, and so that α_i and β_i are bounded, for each *i*, and γ_1, γ_2 are unbounded. Furthermore, suppose that the following conditions hold:

$$\alpha_2(\infty) + \beta_0(\infty) < \alpha_0(\infty) \tag{4}$$

$$\alpha_0(\infty) + \beta_1(\infty) < \alpha_1(\infty) + \beta_0(\infty) \tag{5}$$

$$\alpha_2(\infty) + \beta_1(\infty) < \alpha_1(\infty) \tag{6}$$

$$c < \alpha_2(\infty) \,. \tag{7}$$

Then, there is a (unique) globally asymptotically stable equilibrium for the system.

Note that (4) and (7) imply also:

$$c + \beta_0(\infty) < \alpha_0(\infty) \,. \tag{8}$$

Proof: We start by noticing that solutions are defined for all $t \ge 0$. Consider any maximal solution $x(t) = (x_0(t), x_1(t), x_2(t), x_3(t))$. From

$$\frac{d}{dt}(x_0 + x_1 + x_2 + x_3) = c - \alpha_2(x_2)$$
(9)

we conclude there is an estimate $x_i(t) \leq \sum_i x_i(t) \leq \sum_i x_i(0) + tc$ and hence there are no finite escape times. Moreover, we claim that $x(\cdot)$ is bounded.

Since the system is a strongly monotone tridiagonal system, we know (see [6], Corollary 1), that $x_3(t)$ is *eventually monotone*. That is, for some T > 0, either

$$\dot{x}_3(t) \ge 0 \quad \forall t \ge T \tag{10}$$

or

$$\dot{x}_3(t) \le 0 \quad \forall t \ge T \,. \tag{11}$$

Hence, $x_3(t)$ admits a limit, either finite or infinite. Assume first that $x_3(t) \to \infty$. Then, case (11) cannot hold, so (10) holds. Looking at the differential equation for x_3 , we know that $\gamma_2(x_2(t)) - \gamma_3(x_3(t)) \ge 0$ for all $t \ge T$, which means that

$$x_2(t) \ge \gamma_2^{-1}(\gamma_3(x_3(t))) \to \infty$$

Looking again at (9), and using that $c - \alpha_2(\infty) < 0$ (property (7)), we conclude that $\frac{d}{dt}(x_0 + x_1 + x_2 + x_3)(t) < 0$ for all t sufficiently large. Thus $x_0 + x_1 + x_2 + x_3$ is bounded (and nonnegative), and this implies that x_2 is bounded, a contradiction. So x_3 is bounded.

Next we examine the equation for \dot{x}_2 . The two positive terms are bounded: the one involving α_1 because α_1 is a

bounded function, and the one involving γ_3 because x_3 is bounded. Thus

$$\dot{x}_2 \le v(t) - \alpha_2(x_2) \,,$$

where $0 \le v(t) \le k$ for some constant k. Thus $\dot{x}_2(t) < 0$ whenever $x_2(t) > \gamma_2^{-1}(k)$, and this proves that x_2 is bounded, as claimed.

Now we show that x_0 and x_1 are bounded as well. For x_0 , it is enough to notice that $\dot{x}_0 \leq c - \alpha_0(x_0) + \beta_0(\infty)$, so that

$$x_0(t) > \alpha_0^{-1}(c + \beta_0(\infty)) \Rightarrow \dot{x}_0(t) < 0$$

so (8) shows that x_0 is bounded. Similarly, for x_1 we have that $\dot{x}_1 \leq \alpha_0(\infty) - \beta_0(x_1) - \alpha_1(x_1) + \beta_1(\infty)$ so (5) provides boundedness.

Once that boundedness has been established, if we also show that there is a unique equilibrium then the theory of strongly monotone tridiagonal systems ([6], [7]) will ensure global asymptotic stability of the equilibrium. So we show that equilibria exist and are unique. It is convenient to change variables and write

$$y_0 := x_0 + x_1 + x_2 + x_3,$$

 $y_1 := x_1 + x_2 + x_3, \quad y_2 := x_2 + x_3, \quad y_3 := x_3.$

In terms of these variables, we may set $\dot{y}_i = 0, i = 0, 2, 1, 3$, so that the equilibria are precisely the solutions of:

$$\begin{aligned} \alpha_2(x_2) &= c \\ \alpha_1(x_1) &= \alpha_2(x_2) + \beta_1(x_2) \\ \alpha_0(x_0) &= \alpha_2(x_2) + \beta_0(x_1) \\ \gamma_3(x_3) &= \gamma_2(x_2) \,. \end{aligned}$$

This shows uniqueness (all the functions are strictly increasing), and existence follows from, respectively, (7), (6), (4), and the fact that γ_3 is unbounded.

IV. CLOSING THE LOOP

Now we are ready to apply the main theorem in [2]. In order to do this, we need to plot the characteristics. See Figure 3 for the "spiderweb diagram" (the dotted and dashed curves are the characteristics) that shows convergence of the discrete iteration described in [2] when we pick the parameter $v_s = 0.4$. The theorem implies that no oscillations can happen in that case, even under arbitrary delays in the feedback from P_N to M.

On the other hand, for a larger value, such as $v_s = 0.5$, the discrete iteration conditions are violated; see Figure 4 for the "spiderweb diagram" that shows divergence of the discrete iteration. Thus, and one may expect periodic orbits in this case. Indeed, simulations show that, for large enough delays, such periodic orbits arise, see Figure 5.

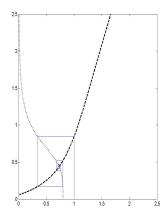


Fig. 3. Stability of spiderweb ($v_s = 0.4$)

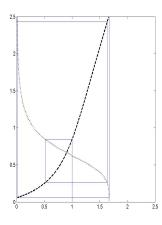


Fig. 4. Instability of spiderweb ($v_s = 0.5$)

REFERENCES

- D. Angeli, J.E. Ferrell, Jr., and E.D. Sontag, "Detection of multistability, bifurcations, and hysteresis in a large class of biological positive-feedback systems," *Proceedings of the National Academy* of Sciences USA 101(2004): 1822–1827.
- [2] D. Angeli and E.D. Sontag, "Monotone control systems," *IEEE Trans. Autom. Control* 48(2003): 1684–1698. (Summarized version appeared as "A remark on monotone control systems," in *Proc. IEEE Conf. Decision and Control, Las Vegas, Dec. 2002*, IEEE Publications, Piscataway, NJ, 2002, pp. 1876-1881.)
- [3] D. Angeli and E.D. Sontag, "Multi-stability in monotone Input/Output systems," *Systems and Control Letters*, **51**(2004): pp. 185–202. (Summarized version: "A note on multistability and monotone I/O systems," in *Proc. IEEE Conf. Decision Control*, Maui, 2003.)
- [4] Goldbeter, A., "A model for circadian oscillations in the Drosophila period protein (PER)," *Proc. Royal Soc. Lond. B.* 261(1995): 319– 324.
- [5] Goldbeter, A. *Biochemical Oscillations and Cellular Rhythms*, Cambridge Univ. Press, Cambridge, 1996.
- [6] J. Smillie, "Competitive and cooperative tridiagonal systems of differential equations," SIAM J. Math. Anal. 15(1984): pp. 530–534.
- [7] H.L. Smith, Monotone Dynamical Systems: an Introduction to the Theory of Competitive and Cooperative systems, Mathematical Surveys and Monographs, Vol. 41, American Mathematical Society, Ann Arbor, 1995.

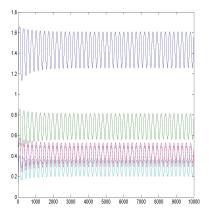


Fig. 5. Oscillations seen in simulations ($v_s = 0.5$, delay of 100, initial conditions all at 0.2), using MATLAB's dde23 package

[8] H.L. Smith, "Periodic tridiagonal competitive and cooperative systems of differential equations," *SIAM J. Math. Anal.*22(1991): 1102-1109.